

1 West Elevation
A201 Scale: 1:200

30500 T/O Parapet
29400 T/O Parapet
28650 T/O Roof



2 East Elevation

Scale: 1:200

FINISH SCHEDULE

STONE - NG Stone - RAPHAEL COLLECTION - RIVERDALE BLEND

BRICK - BRAMPTON BRICK - CONTEMPO DOVER PRP

BRICK - BRAMPTON BRICK - ST.JOHNS

EFIS PROFILE- LIGHT GREY

WINDOW- BLACK

PERGOLA - LONGBOARD - LIGHT NATIONAL WALNUT

WINDOW HEADER & SILL

DECORATIVE RAILING

PRECAST INSET

PRECAST BAND


GLAZED RAILINGS & GUARDS

SPANDREL PANELS

All New Mech Units to be Less than 2m in height. All New Units to be Screened as Outlined in Zoning By-Law with Prefinished Metal Screens. Screen Colour to Match Cap Flashing.

Parapets Height Approx 450mm (not to exceed 2m)





NOTE: This drawing is the property of the Architect and may not be reproduced or used without the expressed consent of the Architect. The contractor is to verify all dimensions and conditions on the project and to report any discrepancies to the Architect prior to commencing work. These drawings are not to be used for construction purposes unless indicated as "issued for construction".

CLIENT:

Branthaven McCraney Inc.

Oakville, Ontario

PROJECT:


McCraney Retirement Residence

1105 McCraney Street East Oakville, Ont. SP1514021/01

SHEET TITLE:

Building Elevations

PROJECT NO.	
C8046	
SCALE:	DATE:
1:200	July 2019
DRAWN:	SHEET NO:
CHECKED:	1 1 1 1 1 1 1 1 1 1
msai	AZU
FILE NO.]
C8046	





1 South Elevation
A202 Scale: 1:200

Scale: 1:200

\ A201



Partial South Elevation

Scale: 1:200

FINISH SCHEDULE

- STONE NG Stone RAPHAEL COLLECTION RIVERDALE BLEND
- BRICK BRAMPTON BRICK CONTEMPO DOVER PRP
- BRICK BRAMPTON BRICK ST.JOHNS
- EFIS PROFILE- LIGHT GREY
- WINDOW- BLACK
- PERGOLA LONGBOARD LIGHT NATIONAL WALNUT
- WINDOW HEADER & SILL
- DECORATIVE RAILING
- PRECAST INSET
- PRECAST BAND
- GLAZED RAILINGS & GUARDS
- SPANDREL PANELS

All New Mech Units to be Less than 2m in height. All New Units to be Screened as Outlined in Zoning By-Law with Prefinished Metal Screens. Screen Colour to Match Cap Flashing.

Parapets Height Approx 450mm (not to exceed 2m)





expressed consent of the Architect. The contractor is to verify all dimensions and conditions on the project and to report any discrepancies to the Architect prior to commencing work. These drawings are not to be used for construction purposes unless indicated as "issued for construction".

CLIENT:

Branthaven McCraney Inc.

Oakville, Ontario

PROJECT:

McCraney Retirement Residence

1105 McCraney Street East Oakville, Ont. SP1514021/01

SHEET TITLE:

Building Elevations

DATE:
July 2019
SHEET NO:
AZUZ
]



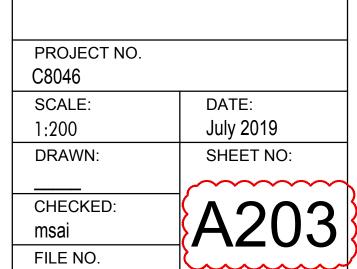


East Enlarged Elevation

A203

132.37

2 A203 West Enlarged Elevation



Planning

Planni

MICHAEL SPAZIANI ARCHITECT INC 6 Helene Street N, Suite 100 Port Credit, Mississauga ON L5G 3B2 T 905 891 0691 F 905 891 0514

2 Issued for SPA Resubmission Oct 21, '

1 Issued for SPA Resubmission July 17, '

NO: REVISIONS: ISSUED

NOTE: This drawing is the property of the Architect and may not be reproduced or used without the expressed consent of the Architect. The contractor is to verify all dimensions and conditions on the project and to report any discrepancies to the Architect prior to commencing work. These drawings are not to be used for construction purposes unless indicated as "issued for construction".

CLIENT:

Branthaven McCraney Inc.

Oakville, Ontario

PROJECT:

McCraney Retirement Residence

1105 McCraney Street East Oakville, Ont. SP1514021/01

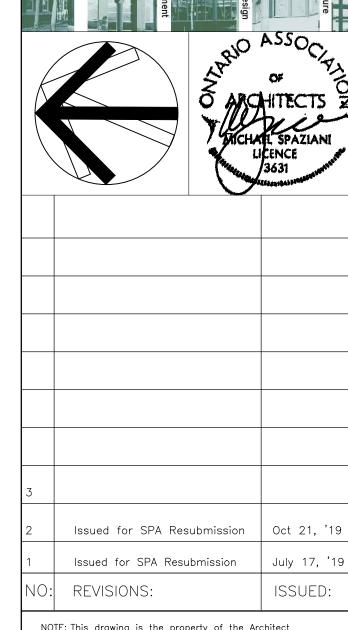
SHEET TITLE:

C8046

Enlarged Building Elevations







NOTE: This drawing is the property of the Architect and may not be reproduced or used without the expressed consent of the Architect. The contractor is to verify all dimensions and conditions on the project and to report any discrepancies to the Architect prior to commencing work. These drawings are not to be used for construction purposes unless indicated as "issued for construction".

CLIENT:

Branthaven McCraney Inc.

Oakville, Ontario

PROJECT:

McCraney Retirement Residence

1105 McCraney Street East Oakville, Ont. SP1514021/01

SHEET TITLE:


Enlarged Building Elevations

PROJECT NO.	
C8046	
SCALE:	DATE:
1:200	July 2019
DRAWN:	SHEET NO:
CHECKED:	A O O A
msai	AZU4
FILE NO.	
C8046	

Partial South Enlarged Elevation
Scale: 1:50







3				
2	Issued for SPA Resubmission	Oct 21, '19		
1	Issued for SPA Resubmission	July 17, '19		
NO:	REVISIONS:	ISSUED:		

NOTE: This drawing is the property of the Architect and may not be reproduced or used without the expressed consent of the Architect. The contractor is to verify all dimensions and conditions on the project and to report any discrepancies to the Architect prior to commencing work. These drawings are not to be used for construction purposes unless indicated as "issued for construction".

CLIENT:

Branthaven McCraney Inc.

Oakville, Ontario

PROJECT:

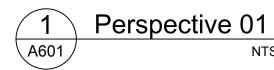
McCraney Retirement Residence

1105 McCraney Street East Oakville, Ont. SP1514021/01

SHEET TITLE:

3D Perspective Views

PROJECT NO.	
C8046	
SCALE:	DATE:
	July 2019
DRAWN:	SHEET NO:
CHECKED:	A C O 4
msai	A601
FILE NO.	
C8046	














Perspective 02

MICHAEL SPAZIANI ARCHITECT INC
6 Helene Street N, Suite 100
Port Credit, Mississauga ON L5G 3B2
T 905 891 0691 F 905 891 0514



NOTE: This drawing is the property of the Architect and may not be reproduced or used without the expressed consent of the Architect. The contractor is to verify all dimensions and conditions on the project and to report any discrepancies to the Architect prior to commencing work. These drawings are not to be used for construction purposes unless indicated as "issued for construction".

CLIENT:

Branthaven McCraney Inc.

Oakville, Ontario

PROJECT:

McCraney Retirement Residence

1105 McCraney Street East Oakville, Ont. SP1514021/01

SHEET TITLE:

3D Perspective Views

PROJECT NO.	
C8046	
SCALE:	DATE:
	July 2019
DRAWN:	SHEET NO:
CHECKED:	1000
msai	A602
FILE NO.	
C8046	

Perspective 01