

## **EXTERIOR FINISH SCHEDULE**

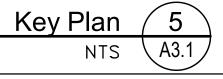
- (2A) PRECAST CONCRETE BRICK STAMP FINISH TO MATCH BISMARCK BLEND BY BELDEN BRICK
- (2B) PRECAST CONCRETE WHITE BUFF/TAN LIGHT
- (2C) PRECAST CONCRETE WHITE HIGH DEEPER SANDBLAST
- (2D) PRECAST CONCRETE DARK GRAY
- (3A) WINDOW WALL VISION GLASS ON PREFINISHED ALUMINUM WINDOW WALL
- (3B) WINDOW WALL SPANDREL GLASS ON PREFINISHED ALUMINUM WINDOW WALL LIGHT GRAY
- (3C) WINDOW WALL SPANDREL GLASS ON PREFINISHED ALUMINUM WINDOW WALL DARK GRAY
- (3D) WINDOW WALL METAL PANEL ON PREFINISHED ALUMINUM WINDOW WALL DARK GRAY

Elevation - South

Scale: 1 : 250

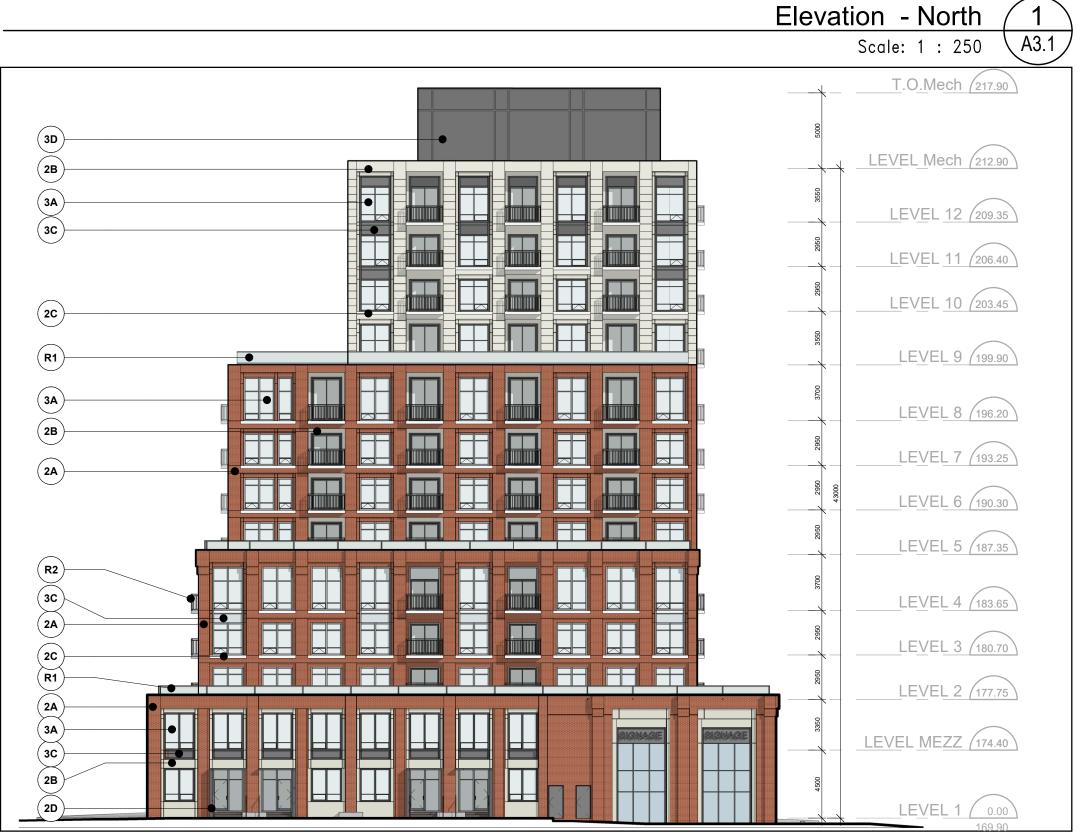
A3.1

- (4A) CURTAIN WALL VISION GLASS ON PREFINISHED ALUMINUM WINDOW WALL SYSTEM
- (4B) CURTAIN WALL SPANDREL GLASS ON PREFINISHED ALUMINUM CURTAIN WALL SYSTEM LIGHT GARY
- (4C) CURTAIN WALL SPANDREL METAL ON PREFINISHED ALUMINUM CURTAIN WALL SYSTEM DARK GRAY
- (R1) CLEAR GLASS
- RAILINGS PICKET IRON MOUNTAIN











Elevation - West 4
Scale: 1: 250 A3.1

Elevation - East

All Drawings, Specifications, and Related Documents are the Copyright of the Architect. The Architect retains all rights to control all uses of these documents for the intended issuance/use as identified below. Reproduction of these Documents, without permission from the Architect, is strictly prohibited. The Authorities Having Jurisdiction are permitted to use, distribute, and reproduce these drawings for the intended issuance as noted and dated below, however the extended permission to the Authorities Having Jurisdiction in no way debases or limits the Copyright of the Architect, or control of use of these documents by the Architect.

Authorities Having Jurisdiction

Do not scale the drawings.

This Drawing Is Not To Be Used For Construction Until Signed ByThe Architect





**KIRKOR** ARCHITECTS AND PLANNERS 20 De Boers Dr. # 400 Toronto ON M3J 0H1

TEL 416 665 6060 kirkorarchitects.com

Revisions
No.: Revision: Date

2	Site Plan Submission	Oct. 20, 2020	
1	Rezoning Submission	June 28, 2019	
No ·	Issued For:	Date	

Elevations

Drawing Title:

Client:

**Ballantry Homes** 

Block 15, Oak Park Blvd

Mixed-Use Development
Scale
As indicated

Drawn by
C.C.

Checked by
D.B.

Project No.
18101

Date
October 20, 2020

Drawing No.

A3.1



All Drawings, Specifications, and Related Documents are the Copyright of the Architect. The Architect retains all rights to control all uses of these documents for the intended issuance/use as identified below. Reproduction of these Documents, without permission from the Architect, is strictly prohibited. The Authorities Having Jurisdiction are permitted to use, distribute, and reproduce these drawings for the intended issuance as noted and dated below, however the extended permission to the Authorities Having Jurisdiction in no way debases or limits the Copyright of the Architect, or control of use of these





KIRKOR ARCHITECTS AND PLANNERS 20 De Boers Dr. # 400 Toronto ON M3J 0H1

2	Site Plan Submission	Oct. 20, 2020
1	Rezoning Submission	June 28, 2019
No.:	Issued For:	Date:
		'

Partial Elevation

Drawing Title:

**Ballantry Homes** 

Block 15, Oak Park Blvd

Mixed-Use Development As indicated Checked by Project No.

October 20, 2020

## EXTERIOR FINISH SCHEDULE

- (2A) PRECAST CONCRETE BRICK STAMP FINISH TO MATCH BISMARCK BLEND BY BELDEN BRICK
- (2B) PRECAST CONCRETE WHITE BUFF/TAN LIGHT
- 2C) PRECAST CONCRETE WHITE HIGH DEEPER SANDBLAST
- (2D) PRECAST CONCRETE DARK GRAY
- (3A) WINDOW WALL VISION GLASS ON PREFINISHED ALUMINUM WINDOW WALL
- (3B) WINDOW WALL SPANDREL GLASS ON PREFINISHED ALUMINUM WINDOW WALL LIGHT GRAY
- (3C) WINDOW WALL SPANDREL GLASS ON PREFINISHED ALUMINUM WINDOW WALL DARK GRAY
- (3D) WINDOW WALL METAL PANEL ON PREFINISHED ALUMINUM WINDOW WALL DARK GRAY


- (4A) CURTAIN WALL VISION GLASS ON PREFINISHED ALUMINUM WINDOW WALL SYSTEM
- (4B) CURTAIN WALL SPANDREL GLASS ON PREFINISHED ALUMINUM CURTAIN WALL SYSTEM LIGHT GARY
- (4C) CURTAIN WALL SPANDREL METAL ON PREFINISHED ALUMINUM CURTAIN WALL SYSTEM DARK GRAY
- R1 CLEAR GLASS
- (R2) RAILINGS PICKET IRON MOUNTAIN

All Drawings, Specifications, and Related Documents are the Copyright of the Architect. The Architect retains all rights to control all uses of these documents for the intended issuance/use as identified below. Reproduction of these Documents, without permission from the Architect, is strictly prohibited. The Authorities Having Jurisdiction are permitted to use, distribute, and reproduce these drawings for the intended issuance as noted and dated below, however the extended permission to the Authorities Having Jurisdiction in no way debases or limits the Copyright of the Architect, or control of use of these documents by the Architect.

Authorities Having Jurisdiction

Do not scale the drawings.

This Drawing Is Not To Be Used For Construction Until Signed ByThe Architect.





KIRKOR ARCHITECTS AND PLANNERS

20 De Boers Dr. # 400 Toronto ON M3J 0H1 TEL 416 665 6060 kirkorarchitects.com

No.: Revision: Revision: Date:

2	Site Plan Submission	Oct. 20, 2020
1	Rezoning Submission	June 28, 2019
No.:	Issued For:	Date:
		Drawing Title:

Partial Elevation

Ballantry Homes

Block 15, Oak Park Blvd

Scale:

As indicated

Drawn by:

C.C.

Checked by:

D.B.

Project No.:

A3.3

October 20, 2020

Partial Elevation (East) 1
Scale: 1:50 A3.3

